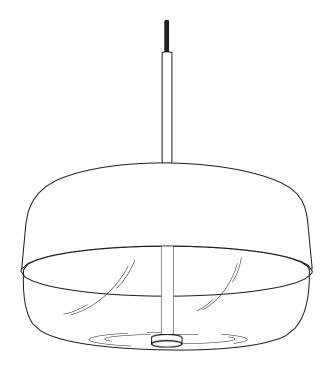
De Eekhoorn Dutch Furniture | Jan Tinbergenweg 1 | 1689 ZV Hoorn | The Netherlands

SAFA hanging lamp



ATTENTION: READ THE MANUAL CAREFULLY BEFORE INSTALLING THE LAMP

Rated power E 27, Max. 40W

WARNING

- 1. The installation work should only be performed by qualified electricians.
- 2 Ensure the lamp is disconnected from mains power before installation.
- 3. Make sure the lamp is securely supported.
- 4. Just for indoor use.

IMPORTANT:

- 1. Wear gloves during installation. Avoid scratching the lamp surface
- 2. Do not install the lamp on a damp or damaged ceiling.
- 3. Ensure that the electrical supply complies with the type stated on rating label.
- 4. Used lighting source shall be of suitable model and wattage
- 5. Avoid touching the shade and bulb when the lamp is working
- 6. Please cut off power and let the bulb and shade cool down before replacing the bulb.
- 7. Please use dry cloth to clean the lamp.
- 8. If the external flexible cable or cord of this luminaire is damaged, it shall be exclusively replaced by the manufacturer or his service agent or a similar qualified person in order to avoid a hazard.

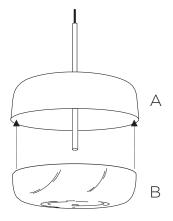


SAFA

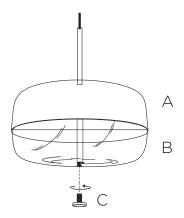
hanging lamp

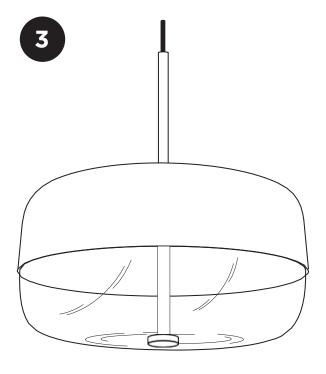
parts included		
А	lamp with shade	1 Pc
В	glass shade	1 Pc
С	button screw	1 Pc

1



2





MADE BY