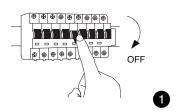
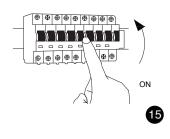
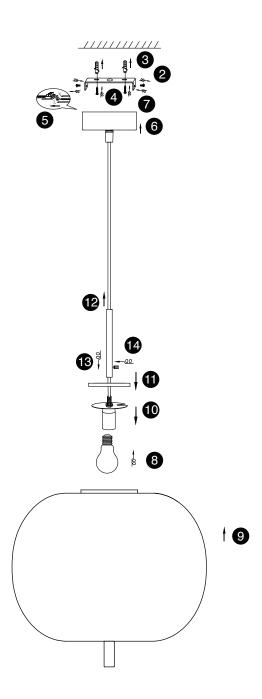
## NOVA LUCE







- 1. Turn on the general switch
- 2. Drill holes
- 3. Apply plastic anchors
- 4. Apply screws
- 5. Connect wires
- 6. Put the canopy in place

- 7. Apply the side screws
- 8. By rotating put the bulb in place
- 9. Apply carefully the acrylic
- 10. 11. Put the socket in place
- 12. 13. By rotating place the pendant
  - 14. Apply the side pendant screw
  - 15. Turn on general switch