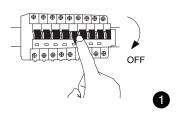
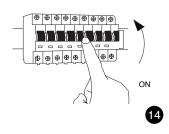
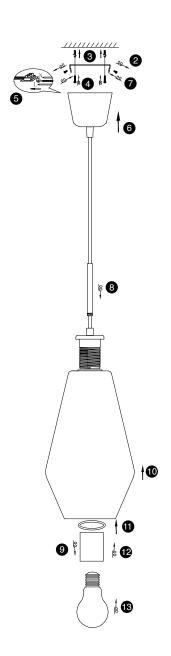
NOVA LUCE







Attention!

Smoky glass belongs to electroplating products, so you must wear cotton gloves when assembling the glasses. If there is dust on the surface of the glasses, you can't wipe it with a rough ordinary cloth. You can only wipe it with a fine-wool cotton cloth and clean water. Can't use any liquid with chemical composition to wipe!!!

- 1. Turn on the general switch
- 2. Drill & make holes
- 3. Apply plastic anchors
- 4. Apply screws
- 5. Connect wires
- 6. Put the canopy in place

- 7. Apply side screws
- 8. By rotating fix in place the pendant
- 9. Remove the socket
- 10. Carefully apply the glass
- 11. 12. Apply the ring with the socket
 - 13. Put the bulb in place
 - 14. Turn on general switch